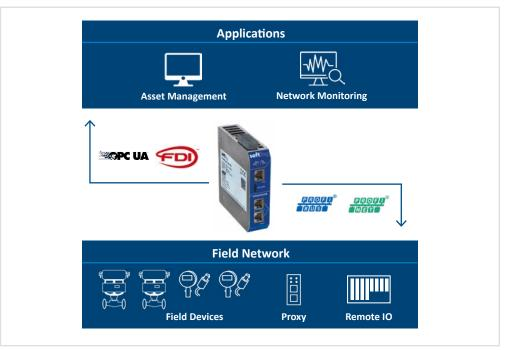


smartLink HW-PN

PROFINET Access Point for Asset Management

- Access to PROFINET networks independent from the controller
- Integration without interference with the operation of existing installations
- Connect to PROFINET and PROFIBUS devices
- Compatible with products of leading device manufacturers





Parameterization, Plant Asset Management and Process Data Provision using Standard Industry Tools

- Independent of configuration tools
- Centralized and time-saving parameterization of PROFINET and PROFIBUS field devices directly from the control room
- Access from Plant Asset Management applications for field devices configuration

Ethernet Access Point to PROFINET networks

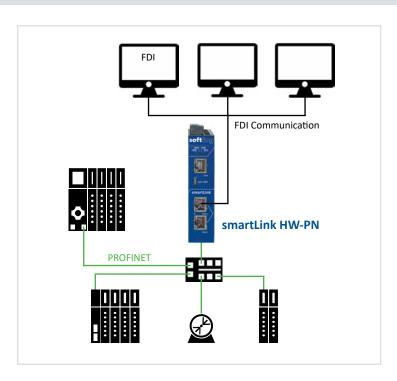
- Provides 2nd channel to access the field devices
- Acts as a PROFINET supervisor
- Is part of one PROFINET network
- Integrated 2-port switch for use in line or ring network topologies

Key Component for Transition to State-of-the-Art Technology

- Re-use of existing PROFINET networks without requiring modification
- Access to acyclic data via FDI communication server (OPC UA)



Asset Management and Parameterization of PROFINET Devices



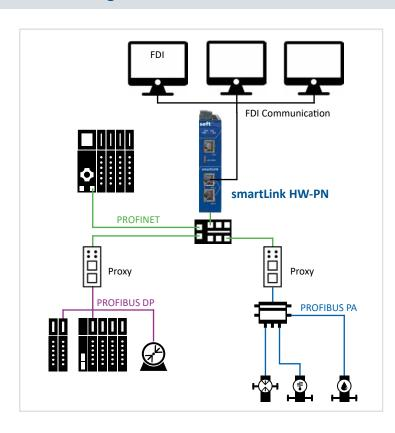
Configuration, Parameterization, Plant Asset Management

- Secure, standardized access to devices
- Parallel to and independent of the controller

Compatible with established communication standards

 Implements the standard FDI communication server interface based on OPC UA

Asset Management and Parameterization of PROFIBUS Devices



Configuration, Parameterization, Plant Asset Management

- Secure, standardized access to devices
- Parallel to and independent of the controller

Inexpensive and low-risk Integration

- Connection of PROFIBUS devices without additional hardware
- Use of existing infrastructure using the PROFINET/PROFIBUS proxy standard for connecting to the PROFIBUS devices

Compatible with established communication standards

 Implements the standard FDI communication server interface based on OPC UA



smartLink HW-PN

Technical Data				
Hardware	Processor Status LEDs (Gateway) Real-Time Clock	Altera Cyclone V SoC with dual-core ARM Cortex-A9 PWR, RUN, ERR, BUS Real-Time clock with buffering, setting the time via browser or by NTP server (buffer time depends on conditions such as ambient temperature and duration of use)		
Interfaces	Ethernet PROFINET	1 x IEEE802.3 10BASE-T/100BASE-TX/1000BASE-T, Connector: RJ45 2 x IEEE802.3 10BASE-T/100BASE-TX, Connector: RJ45; Embedded PROFINET 2-port switch for line or ring topology Protocol: PROFINET RT / IRT, Support of PROFINET redundancy protocols		
Supported	Communication Protocols	PROFINET, PROFIBUS FDI communication server (OPC UA)		
	PROFINET/PROFIBUS Proxies	Softing: pnGate DP, pnGate PA, pnGate PB aplSwitch Field PA		
Physical Properties	Dimensions (H x W x D) Weight Power Supply Typical Power Loss Operating Temperature Storage Temperature Relative Humidity Cooling Mounting Protection Class	120 mm x 28 mm x 110 mm Approx. 430g 18 VDC 32 VDC; SELV/PELV power supply mandatory Typical input current: 200 mA, maximum input current: 1 A (allowing for in-rush current at switch-on) 5 W -40 °C +65 °C (see detailed mounting description in user manual) -40 °C +85 °C 10 % 95 %, non-condensing Convection, no fan DIN rail 35 mm IP20		
Conformity / Standards	CE	Electromagnetic compatibility (EMC) and Restriction of Hazardous Substances (RoHS) EN 61000-6-2 Generic standards - Immunity standard for industrial environments EN 61000-6-4 Generic standards - Emission standard for industrial environments EN 55032 Electromagnetic compatibility of multimedia equipment - Emission Requirements Class A EN 55011 Industrial, scientific and medical equipment - Radio-frequency disturbance characteristics – Limits and methods of measurement Class A EN 50581:2012/EN IEC 63000:2018 ROHS, Assessment to the restriction of hazardous substances		
	FCC VCCI	FCC 47 CFR Part 15B Section 15.109 (Class A) VCCI Voluntary Control Council for Interferences by Information Technology Equipment, April 2015		

Sco	pe	OT	Del	ivery

Hardware smartLink HW-PN

Documentation User Guide as PDF download

Order Numbers

GEA-YA-026010 smartLink HW-PN
LRA-AA-027003 smartPlus PN, License access to one field device

Your local Softing contact:

http://industrial.softing.com

